

## **Technical Data Sheet**

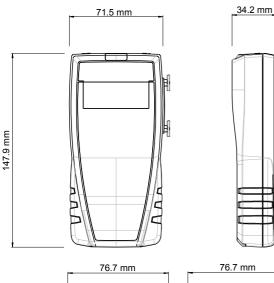
Pressure / Temperature / Humidity / Air Velocity / Airflow / Sound level

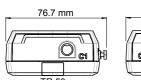
# Thermometer TR 50 - TR 52

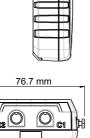
## **KEY POINTS**

- Easy to use
- **HOLD** function
- Detachable probe
- Auto shut-off: 20 minutes

## FEATURES OF THE HOUSING







Material: ABS

Protection: IP54

Display: 1 line LCD 1 x 5 digits Size: 50 x 20 mm

Height of digits: Values: 9.2 mm Units: 4.7 mm

Weight: 200 g (with batteries)



## **TECHNICAL FEATURES**

Parameter	Temperature
Measuring units	°C, °F
Measuring range	From -100 to +400 °C
Accuracy*	±0.4% of reading ±0.3°C
Resolution	0.1 °C
Channels number	TR50 : 1 channel TR52 : 2 channels
Response time	T63 = 5 s
Measuring element	Pt100 Class A
Operating temperature	From 0 to +50 °C
Storage temperature	From -20 to +80 °C
Power supply	4 batteries AAA LR03 1.5 V
Battery life	180 hours
Conformity	Directives CEM 2004/108/CE and NF EN 61010-1

All the accuracies indicated in this technical datasheet were stated in laboratory conditions, and can be guaranteed for measurements carried out in the same conditions, or carried out with calibration compensation

Instruments are supplied with an adjustment certificate and a soft case.



## **ACCESSORIES**

- Any Pt100 probe
- Adjustment certificate
- · Soft case
- Magnetic protective housing





#### **MAINTENANCE**

We carry out calibration, adjustment and maintenance of your instruments to guarantee a constant level of quality of your measurements. As part of Quality Assurance Standards, we recommend you to carry out a yearly checking.

#### **GUARANTEE**

Instruments have 1-year guarantee for any manufacturing defect (return to our After-Sales Service required for appraisal).

#### USE OF THE INSTRUMENT

#### Take a measurement

- Switch on the instrument by pressing on « On/Off/Hold ».
   The instrument displays its name « TR50 » or « TR52 » , then the measured value.
- Press on « Select » to move from channel 1 to channel 2 (only TR 52).

#### Hold the measurement

During measurement:

- Press briefly on « **On/Off/Hold** » to hold measurement.
- « Hold » appears on the screen and the measurement is fixed.
- Press again briefly on « On/Off/Hold » to exit the Hold function.

#### Change the thermocouple type

The instrument is on and displays the temperature.

- Pressing longer on « **Select** » to change the unit temperature.
- Press briefly on « Select » to select the unit: °C or °F.
- Pressing longer on « Select » to return to the normal measuring mode.

#### How to change batteries

- Remove the front part at the back of the instrument.
- Replace used batteries by new batteries AAA LR03 1.5 V.
- Replace the front.

« Select » key
« On/Off/Hold » key

Auto shut-off: the instrument switches off if not used during 20 minutes.



Once returned to KIMO, required waste collection will be assured in the respect of the environment in accordance to 2002/96/CE guidelines relating to WEEE.

www.kimo.fr

Distributed by:



EXPORT DEPARTMENT

Tel: +33. 1. 60. 06. 69. 25 - Fax: +33. 1. 60. 06. 69. 29

e-mail: export@kimo.fr